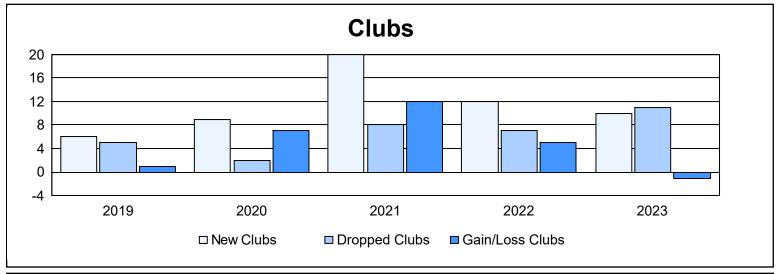
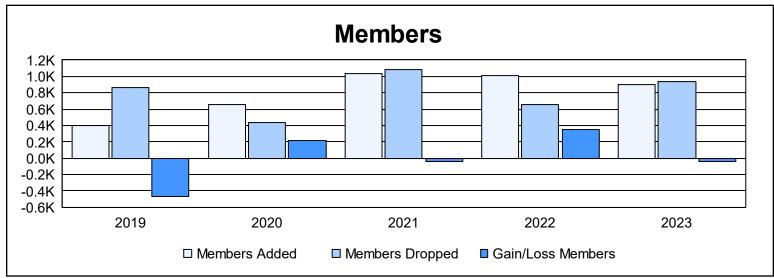
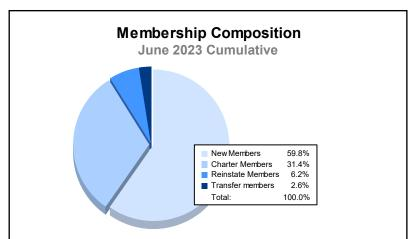
District 322 G

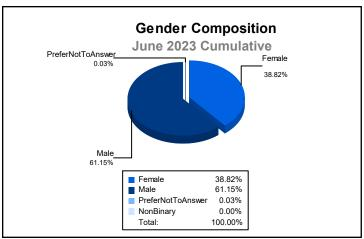
As of June 2023 Cumulative

Year	New Clubs	Dropped Clubs	Gain/ Loss Clubs	New Members	Charter Members	Reinstate Members	Transfer Members	Total Member Added	Total Members Dropped	Gain/ Loss Members
2018-2019	6	5	1	215	155	24	5	399	862	-463
2019-2020	9	2	7	363	253	27	9	652	431	221
2020-2021	20	8	12	486	496	41	16	1,039	1,078	-39
2021-2022	12	7	5	522	374	107	13	1,016	662	354
2022-2023	10	11	-1	537	282	56	23	898	935	-37
Average	11	7	5	425	312	51	13	801	794	7









MBR0065 Page 2 of 2 9/8/2023 4:13:37PM